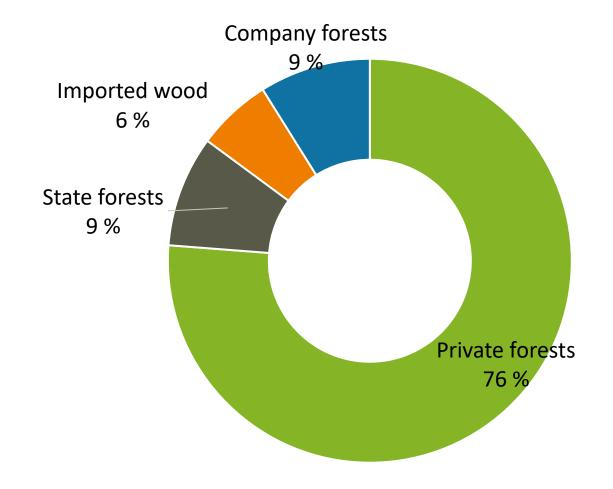
## Origin of the wood used by forest industry in 2022

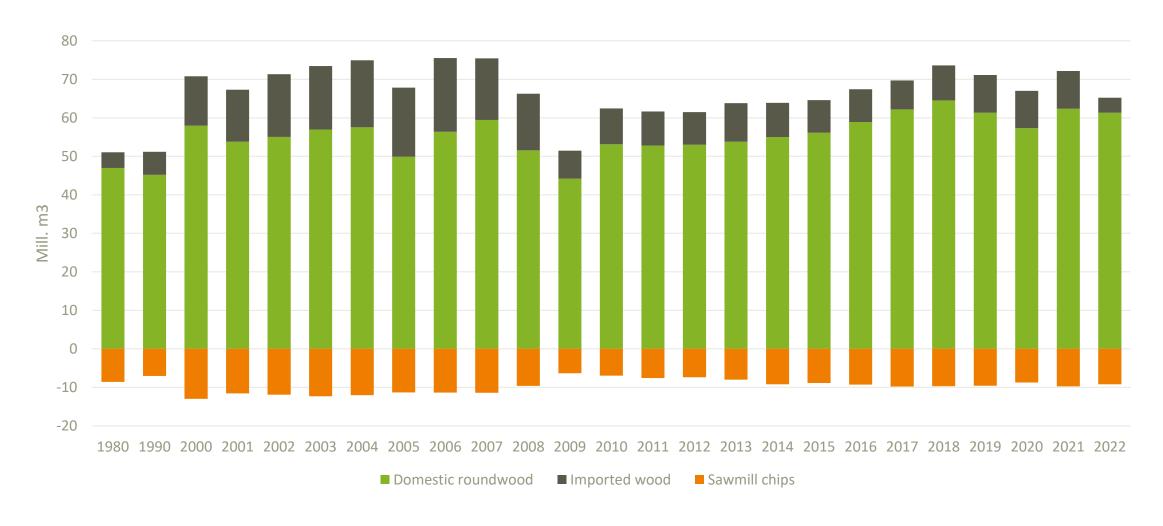
Total 65 mill. m<sup>3</sup> (10 % less than in 2021)





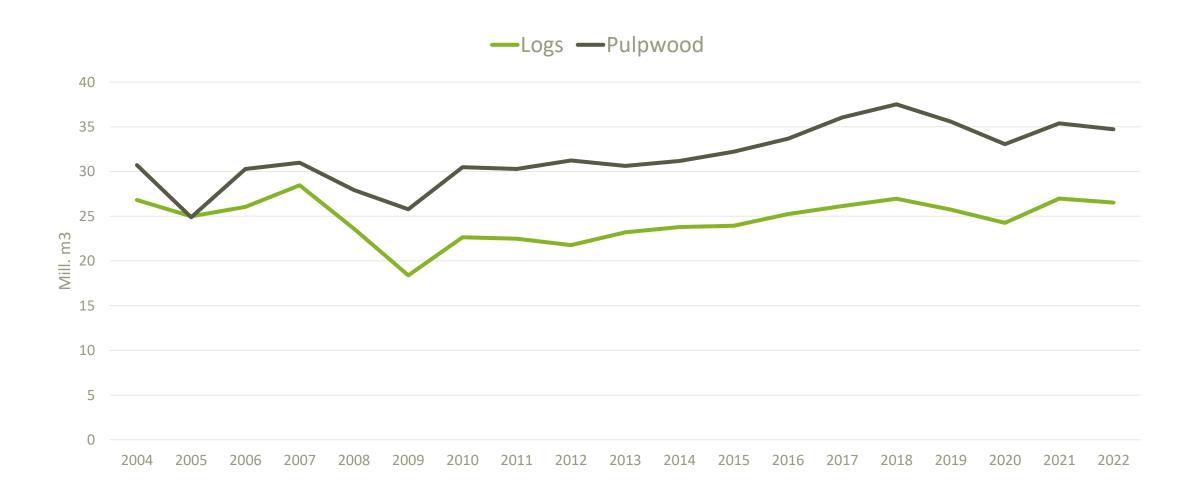
## The wood consumption was 65 mill. m<sup>3</sup> in 2022

In addition to the roundwood the industry used 9 mill. m<sup>3</sup> sawmill chips





#### Use of domestic wood





## Wood flow from forest to mill in Finland 2022 (mill. M<sup>3</sup>)

Annual increment 14 mill, m<sup>3</sup>

Annual growth 103

Total drain 89 Total removals 74,7

Commercial roundwood (\*) 63,8

Imported raw wood 3,9

3,9

Industrial roundwood (\*) 65,2



Pulp and paper industry 35,8 + 8,2



89



61,3



Firewood 5 Chips 6



8,2

Chips 9,2



Wood products industry 29,4 + 1,0

Logging residues, Natural drain 14



(\*) Removals and use data may differ due to stocks

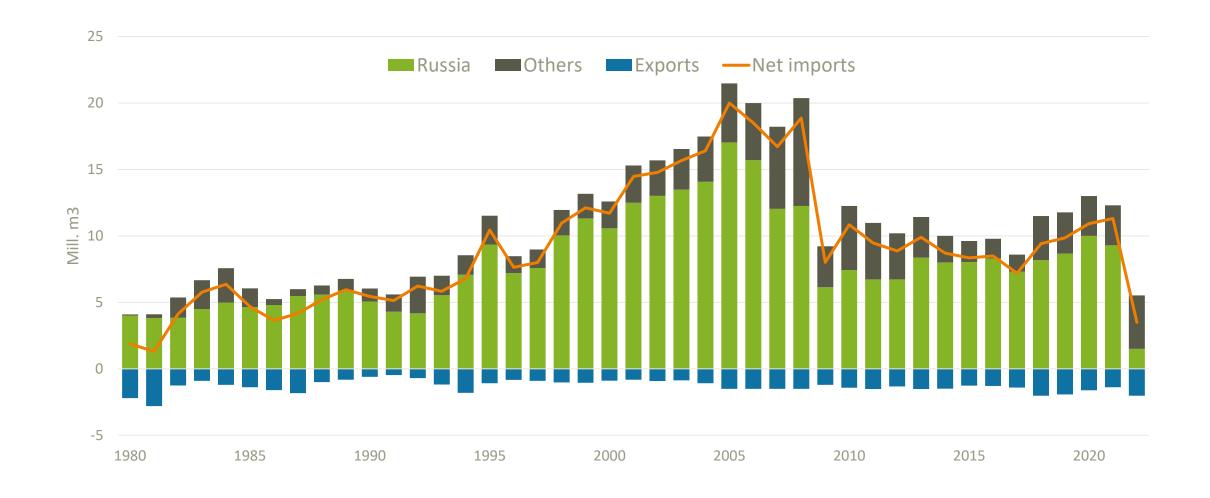
Po-1

Finnish Forest Industries

SOURCE: Luke

27.4.2023

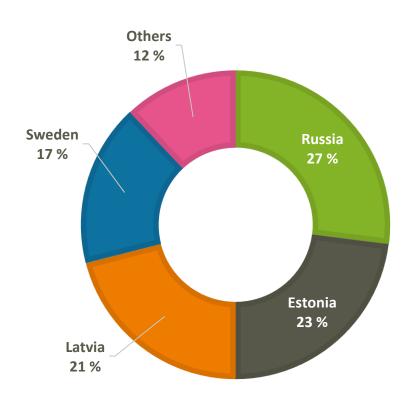
#### Imports and exports of wood raw material





# Imports of wood raw material in 2022 was 5,5 mill. m<sup>3</sup> (with bark)

#### By countries



#### By products

